# **AN/USM-708**



#### **Multi-Function Test Set**

P/N: 90 000 108 NSN: 4920-01-541-2764



## Description

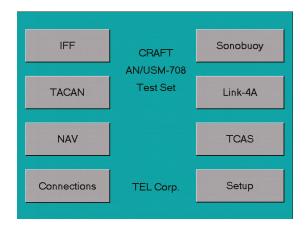
The AN/USM-708 is the next generation in ground support test equipment. Based on entirely new up-to-date technology and digital architecture; the AN/USM-708 is a leap forward in precision testing of the following systems:

- Transponder: Modes 1, 2, 3/A, C, 4 Mode S, EHS (Enhanced Surveillance) and Mode 5
- Interrogator: Modes 1, 2, 3/A, C, 4, Mode S, Mode 5, TCAS & ETCAS, Shipboard Processor
- ADS-B (Automatic Dependent Surveillance Broadcast) TX
- Navigation: VOR, ILS, LOC, GS, MB, TACAN, VSWR
- Sonobuov
- Link-4
- ADF (Automatic Direction Finder)



This commodity it is intended for is subject to the International Traffic in Arms Regulations and may not be exported or transferred to a foreign party, either in their original form or after being incorporated into other end-items, without the prior written consent of the U.S. Department of State

The AN/USM-708 Multi-Function Test Set provides unsurpassed reliability and ruggedness designed by an established and well recognized company with 50 years in the design and manufacture of aviation ground support and bench test equipment.



The AN/USM-708 large 4.75" x 3.5" color LCD (NVG compatible) screen and surrounding soft-keys and keyboard provides easy and quick access to a multiple of test screens menus, and display options affording single man operation, instant results, and a host of pre-programmed and manually variable parameters to meet the most demanding requirement's for testing of airborne avionic and communication equipment.

#### Additional features include:

- Over-the-Air and Direct Connect methods
- Rugged and durable MIL-PRF-28800F, Class 1 package
- Remote Firmware upgrades via the internet/CD-Rom
- **Extensive Built in Diagnostics**
- Expandable capabilities (HAVEQUICK, Link-11, 16, 22, SINCGARS and communications planned)

#### -eatures

The AN/USM-708 is designed in a compact, waterproof and durable case. Instant one button GO/NO test can be performed based on stored parameters. The user also has the capability to manually select and vary parameters individualized for each system. All accessories are neatly stored in the Test Set cover and the battery charger is included.

Mode 4 and Mode 5 U.S. Department of Defense (DoD) AIMS International Program Office Approved

Utilizes the KIV-78 appliqué for Mode 5 Interrogator and Transponder tests (not included).

Ideally suited for any temperature or region due to its self calibrating software.

Built-in battery charger and three (3) front panel replaceable "Lithium-Ion" batteries (included).

#### Transponder Mode Specification

Transponder testing can be performed in an "AUTO" mode based on stored criteria or "Manual" Mode offering individually selected tests and detailed results.

#### Modes Tested:

- Mode 1
- ➤ Mode 2
- ➤ Mode 3A
- Mode C
- Mode S
- > ELS (Elementary Surveillance)
- > EHS (Enhanced Surveillance)
- ➤ ADS-B TX and RX
- Mode 4
- Mode 5
- EOR (End of Runway)

#### Link-4 Data Link System

Provides testing to verify the performance of Link-4A aircraft V-Series and R-Series Messages in support of:

- Aircraft Carrier Landing System (ACLS)
- ➤ Air Traffic Control (ATC)
- Carries Inertial Navigation System (CAINS)

#### TACAN Mode Specification

TACAN Receiver/Transmitter Tests covering all 126 X/Y channels in modes:

- Ground to Air (G/A)
- Air to Air (A/A)
- > Air to Air Beacon (A/A BCN)

Direct Connect and hand held antenna options.

#### Interrogator/TCAS Mode Specification

Interrogator testing can be performed in an "AUTO" mode based on stored criteria or "Manual" Mode offering individually selected tests and detailed results.

#### Modes Tested:

- Mode 1
- ➤ Mode 2
- ➤ Mode 3A
- Mode C
- Mode S
- Mode 4
- Mode 5TCAS/ETCAS
- Shipboard Processor Test
- OMNI/TAPER
- VSWR (Voltage Standing Wave Ratio)

#### Navigation Testing

Thorough testing and transmission of simulated navigation signals for:

- VOR, LOC, GS, ILS, and Marker Beacon
- ➤ UHF ADF (Automatic Direction Finder) 225-400MHz
- VSWR (Voltage Standing Wave Ratio)

#### Accessories

- Standard 2-year Warranty
- Operators Manual
- Direct Connect Cable
- Neck Strap
- AC and DC Power Cord
- Omni Antenna
- > Telescoping Antenna
- Antenna Handle
- Calibrated Directional Antenna
- Antenna Extension Cable

Color......White

#### Sonobuoy

Observe listen and verify Sonobuoy signals received from Command Signal Generator (CSG) and Command Function Selection (CFS) format information.

#### Modes Tested:

- ➤ OMNI/45 Hz
- Noise
- ▶ BT-TEMP
- ➤ LOFAR
- DIFAR
- > VLAD
- DICASS

Monitor received tones via the built-in head set jack.

#### **Accessories**

| Packaging             | MIL-PRF-28800F, Class 1        |
|-----------------------|--------------------------------|
|                       | 16.25 W x 11.5 H x 11.0 D      |
| Weight                | 20 lbs. (operating)            |
|                       | 29.5 lbs (accessories and Lid) |
| Operating             | Temperature -40° to +55° C     |
| Battery Type          | Lithium Ion (3)                |
| Battery Life          | 8 Hours at 20% Duty Cycle      |
| Battery Charger       | Supplied                       |
| Power requirements    | 110-240 VAC, 50/60 Hz          |
|                       | 28 VDC ±20%, 20W               |
|                       | (No Crypto)                    |
| Antenna Configuration | Case Mountable                 |
|                       | Tripod Mounted                 |
|                       | Hand-Held                      |

<sup>\*</sup>Direct Connect and hand held antenna options.

<sup>\*</sup>Direct Connect and hand held antenna options.



# **AN/USM-719**

### **Multi-Function** Test Set

P/N: 90 000 121 NSN: 6625-01-565-2569

Tel-Instrument Electronics Corp One Branca Road East Rutherford, NJ 07073 201-933-1600



#### NOTICE

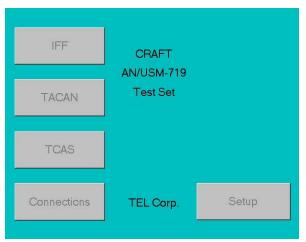
This commodity it is intended for is subject to the International Traffic in Arms Regulations and may not be exported or transferred to a foreign party, either in their original form or after being incorporated into other end-items, without the prior written consent of the U.S. Department of State

## Description

The AN/USM-719 is the next generation in ground support test equipment. Based on entirely new up-to-date technology and digital architecture; the AN/USM-719 is a leap forward in precision testing of the following systems:

- ➤ Transponder: Modes 1, 2, 3/A, C, 4 Mode S, EHS (Enhanced Surveillance) and Mode 5
- ➤ Interrogator: Modes 1, 2, 3/A, C, 4, Mode S, Mode 5, TCAS & ETCAS, Shipboard Processor
- ADS-B (Automatic Dependent Surveillance Broadcast) TX & RX
- > TACAN (A/A, G/A and A/A Beacon
- VSWR
- Built in powered KIV-78 Bay
- Available Accessory Package Option

The AN/USM-719 Multi-Function Test Set provides unsurpassed reliability and ruggedness designed by an established and well recognized company with 50 years in the design and manufacture of aviation ground support and bench test equipment.



The AN/USM-719 large 6.0 in. color LCD (NVG compatible) screen and surrounding soft-keys and keyboard provides easy and quick access to a multiple of test screens menus, and display options affording single man operation, instant results, and a host of pre-programmed and manually variable parameters to meet the most demanding requirement's for testing of airborne avionic and communication equipment.

| Ceneral Specificat | MIL-PRF-28800F, Class 1            |
|--------------------|------------------------------------|
| 3 3                |                                    |
| Size               | 14.5 x 9.4 x 6.5 inches            |
| Weight             | 18 lbs. (operating)                |
| -                  | 24 lbs (accessories and Lid)       |
| Operating          | Temperature -40° to +55° C         |
| Battery Type       |                                    |
| Battery Life       | 8 Hours at 20% Duty Cycle          |
| Battery Charger    | Built-in                           |
| Power requirements | 115 VAC, 50 to 400 Hz/12 to 40 VDC |

## Features

The AN/USM-719 is designed in a compact, waterproof and durable case. Instant one button GO/NO test can be performed based on stored parameters. The user also has the capability to manually select and vary parameters individualized for each system. All accessories are neatly stored in the Test Set cover and the battery charger is included.

Mode 4 and Mode 5 U.S. Department of Defense (DoD) AIMS International Program Office Approved

Utilizes the KIV-78 appliqué for Mode 5 Interrogator and Transponder tests (not included).

Ideally suited for any temperature or region due to its self calibrating software.

Built-in battery charger and three (3) front panel replaceable "Lithium-Ion" batteries (included).

## **AN/USM-719**

#### Transponder Mode Specification

Transponder testing can be performed in an "AUTO" mode based on stored criteria or "Manual" Mode offering individually selected tests and detailed results.

#### Modes Tested:

- ➤ Mode 1
- ➤ Mode 2
- ➤ Mode 3A
- Mode C
- Mode S
- > ELS (Elementary Surveillance)
- > EHS (Enhanced Surveillance)
- ➤ ADS-B TX and RX
- ➤ Mode 4
- ➤ Mode 5
- EOR (End of Runway)

#### Interrogator/TCAS Mode Specification

Transponder testing can be performed in an "AUTO" mode based on stored criteria or "Manual" Mode offering individually selected tests and detailed results.

#### Modes Tested:

- ➤ Mode 1
- ➤ Mode 2
- ➤ Mode 3A
- Mode C
- Mode S
- Mode 4
- ➤ Mode 5
- TCAS/ETCAS
- Shipboard Processor Test
- OMNI/TAPER
- VSWR (Voltage Standing Wave Ratio)

#### Transponder Test Specifications

#### **Test Set Transmitter**

Output Frequency 1030 MHz /  $\pm$ 10 KHz Output Power -20 to -100 /  $\pm$ 1 dBm (DC) 0 to -100 dBm /  $\pm$ 1 dBm

(Ant)

**Interrogation PRF** 

Direct Connect

SIF  $450 \pm 5$  Hz Mode S short word 45-50 Hz Mode S long word 13-16 Hz Mode 5 200-225 Hz

**Antenna Connect** 

SIF  $235 \pm 5$  Hz Mode S short word 45-50 Hz Mode S long word 13-16 Hz Mode 5 200-225 Hz

**Test Set Receiver** 

Measurement Range 1086.5 to 1093.5 MHz

Measurement Accuracy ±200 KHz

Power

Measurement Range 47 to 64 dBm Measurement Accuracy  $\pm 2$  dB (DC)  $\pm 2$  dB (Ant)

Sensitivity

Measurement Range -45 to -87 dBm (DC)

-49 to -81 dBm (Ant)

Measurement Accuracy ±2 dB (DC)

±3 dB (Ant)

Reply Efficiency

Measurement Range 0 to 100%

### Interrogator Test Specifications

Output Frequency 1090 MHz /  $\pm$ 10 KHz Output Power -20 to -100 /  $\pm$ 1 dBm (DC) 0 to -100 dBm /  $\pm$ 2 dBm

(Ant)

**Test Set Receiver** 

Measurement Range 1029.7 to 1030.3 MHz

Measurement Accuracy ±200 KHz

**Power** 

±2 dB (Ant-to-Ant)

**Sensitivity** 

Measurement Range -45 to -87 dBm (DC) -55 to -87 dBm (Ant)

Measurement Accuracy  $\pm 2 \text{ dB (DC)}$ 

±3 dB (Ant-to-Ant)

#### TACAN

Modes A/A, G/A, A/A BCN

Frequency Range 962 to 1213 MHz, 126 X/Y

Frequency Accuracy ± 10 kHz

Power Out  $-20 \text{ to -100 } \pm 1 \text{ dBm (DC)}$   $0 \text{ to -100 } \text{dBm } \pm 1 \text{ dBm (Ant)}$ 

Bearing Accuracy ±1° (G/A & A/A BCN)
Range Accuracy ±0.5 nmi Typical, ±1.0 nmi

Velocity Accuracy ±3%

Direct Connect and Antenna to Antenna Testing capability.

**VSWR** - Capability to conduct a sweep of a user specified frequency range and record results as a Pass/Fail.

<sup>\*</sup>Direct Connect (DC) and hand held antenna (Ant) options.

<sup>\*</sup>Direct Connect (DC) and hand held antenna (Ant) options.



# T-47/M5 IFF Test Set

## **Description**

The T-47/M5 – Tel-instrument Electronics Corp. newest IFF Test Set. The T-47/M5 capabilities allow full testing, simulation and analysis of the following systems: Interrogator/Transponder Test set for Modes 1, 2, 3A, C, S, EHS, ADS-B TX and RX (compliant) with 4 and Mode 5, TCAS I, II and E-TCAS. Comprehensive testing of TACAN Receiver Transmitters in A/A, G/A, and A/A BCN. Direct Connect and over the Air options. Utilizing the KIV-77 Crypto appliqué (not included) for Mode 4 & Mode 5 testing and built in USB connection available for remote diagnostic testing and download of test results to a PC.



Full color display and easy to use front panel navigation utilizing a simple Joy-stick – The user friendly interface allows for fast and simple verification of aircraft installed systems.

## **Main Features**

- Comprehensive Interrogator and Transponder tests Modes 1, 2, 3A, C, S, EHS, Mode 4 and Mode 5 (L1 & L2)
- Full TACAN testing of A/A, G/A and A/A BCN on all 252 TACAN channels X and Y
- TCAS I, TCAS II and E-TCAS airborne systems intruder simulations
- Modes 4 and 5 testing with a built in powered bay for the KIV-77 Crypto Appliqué
- Full Testing of ADS-B in compliance with RTCA DO-260 A and B requirements
- Light Weight compact package in a MILSPEC Class 1 Container
- Long Lasting Battery
- Supports Remote Client testing utilizing USB connection to any laptop or desktop computer
- Large Full Color Display with User Friendly easy to navigate interface

## **Transponder**

- Mode A 4096 code, IDENT, percent reply, pulse spacing, pulse width
- Mode C Altitude (feet and grey code), percent reply, pulse spacing, pulse width
- Side-lobe suppression (SLS)
- Mode A/S and C/S All Call Mode S address, percent reply
- Mode A Only and Mode C Only
- Mode S Surveillance I.D. (DF5) Mode S address, percent reply, flight status (Air, Ground, Alert, SPI), Mode S/Mode A 4096 code compare (automatic mode)
- Mode S Surveillance Altitude (DF4) Mode S altitude, percent reply, Mode S/Mode C altitude compare (automatic mode)
- Mode S Surveillance Short (DF0) Mode S address, vertical status (Air, ground), percent reply, decoded country code, decoded tail number (if applicable)
- Mode S Comm. I.D. (UF5/DF21) Mode S ID code, percent reply
- Mode S Comm. Altitude (UF4DF20) Mode S altitude, percent reply
- Undesired replies (UF11) Checks for reply to incorrect Mode S interrogation
- Acquisition squitter Pass/Fail indication of squitter duration, decoded Mode S address, interrogator code
- Extended squitter Pass/Fail indication of squitter duration, decoded Mode S address
- Max Airspeed Decodes and displays maximum airspeed
- Diversity Displays Pass/Fail indication and measured value of RF leakage through Mode S transponder antenna ports
- Sensitivity (MTL) Measures and displays MTL for Modes A, C, and S
- Measures and displays transponder power (dBm or watts), frequency, and receiver sensitivity (dBm)
- Decodes and displays Flight I.D.

## Transponder

#### DO-260A/B General Tests Performed but not limited too:

- Decodes and displays Mode S address in Octal and Hex
- Mode S Enhanced Surveillance parameters, including Selected Altitude (BDS4); Roll Angle, True Track Angle, Ground Speed, Track Angle Rate, and True Airspeed (BDS5); Magnetic Heading, Indicated Airspeed, Mach #, Barometric Altitude Rate, and Inertial Vertical Velocity (BDS6)
- Receives and decodes 1090 MHz ADS-B data, including squitter type (airborne position, surface position, aircraft identification/category, and airborne velocity), latitude/longitude, N/S velocity, E/W velocity, Flight I.D., Mode S address, altitude (GNSS or barometric), and airspeed
- Transmits 1090 MHz ADS-B data for four intruder aircraft (airborne or surface position)

#### DO-260A/DO240(2) specific parameters tested but not limited too:

- BDS 0.5
- BDS 0,8
- BDC 0,9 Subnet 1, 2, 3, 4
- Velocity Hex
- DF 17 MS Address
- Interrogator Identifier
- Latitude, Longitude
- Airborne Squitter Status Bits No Info, SPI, Alerts, Mode A 4096 Code
- Squitter Period, Squitter Type (Ext Squitter Airborne Position Report)
- TYPE 28 Report
- BDS 6,1
- TYPE 29 Report
- BDS 6,2 Target State and Status
- Type 31 Report (BDS 6,3)
- Horizontal Position Integrity Information

## Interrogator

- Fully tests Mode's 1, 2, 3A, C, and 4 (IFF) and Mode 5 Targets
- Built in Powered KIF-77 bay for ease of use when testing Interrogators
- Easy to use menus and setup features
- Direct Connect and Antenna-to-Antenna capabilities
- Manual and Automatic test modes
- Measures the received pulses and displays pulse width and separation
- Adjustable range and preset velocity
- Full Level 1 and Level 2 simulation

## ГCAS

- Fully Automated built in TCAS Intruder simulations for TCAS I. TCAS II, and E-TCAS
- Simulates both ATCRBS and MODE S Intruder types
- Automatic MODE C altitude acquired (with transponder on and operating)
- Antenna-to-Antenna Operation permitting complete system verification tests
- Manually adjustable offset allowing ascending or descending intercept scenarios

#### STANDARD ACCESSORIES

- Standard 2-year Warranty
- Direct Connect Cable
- Battery Charger Neck Strap
- Directional Antenna Assembly
  - · Antenna Extender Cable
  - · Antenna Handle
  - · Operational Manual

#### DO-260B specific parameters tested but not limited too:

- Status Type 28, Type 1 Emergency Report & Type 2, Active RA
- Type 29 6,2 Squitter TCAS/ACAS Operational Status, TCAS/ACAS RA, FMC/MPC/FCU Altitude, Pressure and Heading
- Type 29 6,2 ME Field, Squitter type, Target State and Status
- Type 31 6,3 Aircraft Operational Status
- Horizontal Position Status (Nap) Navigation Integrity Category (NIC) for DO-260B
- Navigation Accuracy Category, Velocity and Position NACv and NACp, Special Design Assurance SDA.
- Latitude/Longitude Compare for position, velocity and system accuracy
- ADS-B IN Decode and display aircraft ADS-B RX capability in Type 31 Subtype 0
- **GPS Antenna Offset**

#### Modes 4 and 5:

- Complete Comprehensive testing of Mode 4
- Mode 4A/4B Verifies valid Mode 4A/4B bit and tests to verify valid and invalid properties
- Mode 1 and 2 Verifies Modes 1 (4 digits) and 2 code and reply efficiency
- Level 1 and Level 2 testing formats
- Figure of Merit (FOM)
- Lat/Lon
- **National Org**
- Pulse Spacing and Width verification
- Altitude
- Emergency, X Pulse and IP

## **TACAN**

- Covers entire frequency range for Channels 1 126, X and Y
- Ground to Air (G/A), Air to Air (A/A), and Air to Air Beacon (A/A BCN) Modes
- Complete control over Heading, Bearing, and Range selections
- Accurate Power and Frequency measuring capability
- Adjustable Reply Rate
- Direct Connect and Antenna to Antenna testing
- **IDENT** tone
- Pulse Spacing & Width, power and frequency measurements
- Delete 135 Hz and 15 Hz components

#### **Additional**

#### **Features**

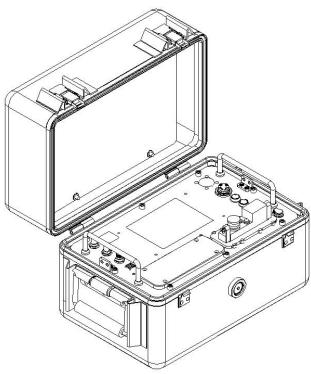
- Rugged and durable MIL-PRF-28800, Class 1 package
- Extensive built-in diagnostics
- Long Lasting Lithium-Ion battery for extended tests
- Reduced unit weight
- Remote download capability
- Bench Utility capability
- Multiple stored user presets
- Simple easy to use intuitive operator interface.

#### PHYSICAL CHARACTERISTICS

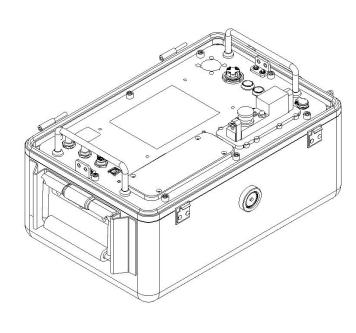
- MIL-PRF-28800 Class 1
- Size 14.5 x 9.4 x 6.5 inches
- Weight 18 Lbs. (operating)
- Operating -40° to +55°C
- Power 115 to 240 VAC/50 to 400 Hz
- · Rechargeable batteries included
- Battery Life 8 Hrs @ 20% Duty Cycle

NOTE: KIV-77 Crypto Appliqué is NOT INCLUDED









#### NOTICE

This commodity it is intended for is subject to the International Traffic in Arms Regulations and may not be exported or transferred to a foreign party, either in their original form or after being incorporated into other end-items, without the prior written consent of the U.S.

Department of State



# TS-4530A

## Test Set, RADAR **Datasheet**

Tel-Instrument Electronics Corp One Branca Road East Rutherford, NJ 07073

# 201-933-1600



NSN - 6625-01-562-0715 P/N - 90000125

## Description

The TS-4530A, which has been upgraded and manufactured by Tel-Instrument, is the latest version of the respected AN/APM-424 and TS-4530 test set. The TS-4530A, developed under a U.S. Army contract now tests IFF including Mode 5, EHS, TCAS as well as ADS-B Transmit and Receive and now TACAN. Based on a new, highly integrated digital architecture; the TS-4530A performs the following tests:

- > Transponder: Modes 1, 2, 3/A, C, 4 Mode S, EHS (Enhanced Surveillance) and Mode 5 (Levels 1 & 2)
- Complete TACAN Testing for A/A, G/A and A/A BCN
- > ADS-B In and Out (transmit and receive) testing
- Interrogator: Modes 1, 2, 3/A, C, 4, Mode S, Mode 5 (Levels 1 & 2), TCAS & ETCAS
- ➤ Built-in KIV-77 CCI housing enclosure
- > Built in GPS with integrated GPS antenna provides accurate Date, TOD and LAT/LONG for positioning
- ➤ Simple to use "GO/NO-GO" operation
- Selected Mode S BDS register information

ACCEPT> Auto Test 1/2 Mode 1 Pass Mode 4 Pass Mode 2 Pass Mode 5 Mode 3A Pass Mode S Pass Mode C Pass **More Details** 

The TS-4530A includes a large 2.8 inch, color OLED display and a new 3-button switch assembly that adds a 4-way directional toggle action with push-in to select capability for user friendly fast operation.

#### Additional features include:

- Over-the-Air and Direct Connect test methods
- Rugged and durable MIL-PRF-28800, Class 1 package
- Extensive built-in diagnostics
- > Improved power management for extended test set operation
- Reduced unit weight
- Remote download capability
- Bench Utility capability
- Multiple stored user presets

## Additional

The TS-4530A is lighter than previous versions of the Test Set. Advanced power management extends battery operation time. The KIV-77 crypto housing blends into the unit and the crypto is readily visible with the same viewing line as the display in the unit. Rapid one button GO/NO-GO test can be performed based on stored parameters and criteria.

#### Signal Cenerator

**Generator Frequency Generator Power** 

Antenna

Direct

Waveforms

**ISLS Amplitude** 

**Interrogation Rate** 

Short Long

Mode 5

Harmonics & Spurious

Spectral Mask

**Packaging** Size

Weight Test Set Only

Weight with Transit case Op Temperature **Battery Type Battery Life Battery Charger** Power requirements

Antenna Configuration **Integrated GPS** 

1030 or 1090 MHz

+4 to -44 dBm with 1 dB resolution, 1.5 dB accuracy at antenna connector (2 dB accuracy for radiated field

strength) -40 to -95 dBm with 1 dB

resolution, 1.5 dB accuracy

IFF Modes 1, 2, 3/A, C, 4, S & 5 comply DoD AIMS 03-1000A.

IFF Mode S / TCAS / EHS complies with RTCA/DO-181C

Equal to P1 on difference or

sum ports when ISLS suppression enabled. Provides ISLS pulse on difference antenna during Mode S P6

Mode 1, 2, 3/A, C, 4

A/A mode -235 Hz  $\pm 5$  Hz Direct Connect 450 Hz ± 5 Hz

45 - 50 Hz13-16 Hz 200 - 225 Hz

Complies with MIL-STD-461E

(see EMC/RFI section)

Complies with DoD AIMS 03-

1000A

Physical Characteristics

MIL-T-28800, Class 1 Length 14.1" Width 11.5" Height 7.5"

< 9 lbs. (with battery,

without KIV77) 37 lbs

(without KIV-77) -40° C to +55° C (2)7.2V NiCad provided 12 Hours at 20% DC Internal and External 100-240 VAC, 50-400 Hz

12 to 36 VDC Case Mounted

Mounted in crypto cover

Antenna

Measurement Receiver

Frequency Range 1030 or 1090 MHz

Amplitude Range +68 to +20 dBm at direct port,

+24 to -24 dBm at antenna port

**Input Protection** Antenna Ports: +40 dBm peak 30µs

max @ 1% DC, +27 dBm average Direct Port: + 68 dBm peak 30µs max, 1% DC, +43 dBm average

**Receiver Measurements** 

**Power** 0.1 dB resolution

> 1.5 dB accuracy direct, 2 dB over the air

Frequency 10 kHz resolution

Accuracy for IFF Modes 1, 2, 3/A,

C, 4, S

0.1 MHz Transponder 0.05 MHz Interrogator

**Pulse Spacing** Accuracy within 25 ns for pulses

with rise times <100ns

Accuracy within 25 ns for pulses Pulse Width

with rise time <100ns and fall time

<200ns

Receiver

Bandwidth >10 MHz at -3dB response

COMSEC Interface

Appliqué plugs directly into KIV-77

Test Set

KIT-1C / KIR-1C Accessory cable connects to 37

pin circular connector on Test

Accessories

Standard 2-year TIC Warranty **External Battery Charger** AC Adapter, Power Cord

DC Power Cable

**Direct Connect Cable TNC** 

Transit Case

Cable, KIT/KIR-1C Interface USB Cable, RS-232 Cable, 9-Pin

RF Adapter TNC to N CD-ROM, Operation Manual